

SPECIFICATION

Product Name:	ON/OFF Sensor for Tri-proof Light
Model No.:	MC098S 1
Issue Date:	2020-04-30

CUSTOMER	APPROVED	

PRODUCT DIRECTOR APPROVED	SALES CHECKED	R&D CHECKED	PREPARED
SPWG.	-6x 80 kg	争站	智克



1. Features



- Ultra-slim design for Tri-proof LED light
- Patented antenna design makes reliable detecting, avoid missing triggered when sensor built-in backside of metal LED plate.
- Adjustable detecting sensitivity via DIP switches, suitable to variety of installation sites.
- Support 6m Max. Mounting height .
- 5 years warranty

2. Parameter

Input Rated Voltage 220-240V AC, 50Hz/60Hz Stand-by Power ≤0.5W Surge Test LN: 1kV			
Stand-by Power ≤0.5W			
Surge Test LN: 1kV			
Working Mode ON/OFF function			
Type of Load Inductive or Resistive			
Output Load Capacity 400W(Inductive); 800W(Resistive)	400W(Inductive) ; 800W(Resistive)		
Max. Surge Capacity 30A (50% I _{peak} , t _{width} =500uS, 230Vac full load, cold start);			
60A (50% I _{peak, twidth} =200uS, 230Vac, full load, cold start)			
Operating Frequency 5.8 GHz ±75 MHz , ISM Band.			
Transmitting power 0.5mW Max.			
Hold time 5s//30s/90s/5min/20min/30min	5s//30s/90s/5min/20min/30min		
Detection Sensitivity 100%/75%/50%/25%	100%/75%/50%/25%		
Sensor Daylight Sensor 2Lux/10Lux/30Lux/50Lux/Disable	2Lux/10Lux/30Lux/50Lux/Disable		
3-10m (mounting height 3-4m)			
Detecting Radius 2-8m(mounting height 6m)			
Mounting Height 6m Max.			
Detecting Angle 150° (Wall mounted), 360° (Ceiling mounted)	150° (Wall mounted), 360° (Ceiling mounted)		
Operating Operating Temperature -25℃+60℃			
Environment Storage Temperature -40°C+80°C(Humidity: 10%-95% Non-condensing)			
Safety standards EN61058-1			
Certificate EMC standards EN300440; EN301489-1; EN55015; EN61547; EN61000-3-2; EN61000-3-3; EN62479			
Environmental Requirement Compliant to RoHS			
Certificate CE, RED			

Shenzhen Merrytek Technology Co.,Ltd



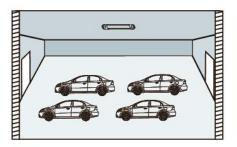
	Wiring	Press-in Type Terminals, wire diameter: 0.75-1.5mm²
	IP Rating	IP20
	Protection Class	Class II
Others	Installation	Built-in
J	Dimension	77.5*34.5*22mm
	Package	Bubble bag+Clapboard + Carton (K=A)
	Net Weight	58±2g
	Lifetime	5 years warranty @Ta 230V full load

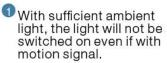
Note

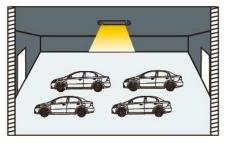
- 1. "N/A" means not available.
- 2. Detection area is effected on volume of motion object and motion speed. The detection area is tested by a 170cm height person and walking speed is 0.3m/s.

3.Function

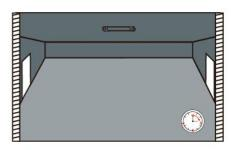
On/OFF Function





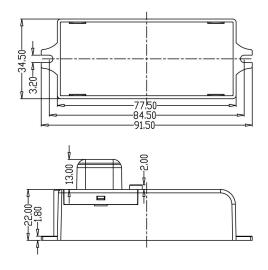


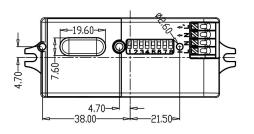
With insufficient ambient light, the sensor switches on the light when motion is detected.



After elapse of hold time, the sensor switches off the light when no motion is detected.

4. Dimension (mm)



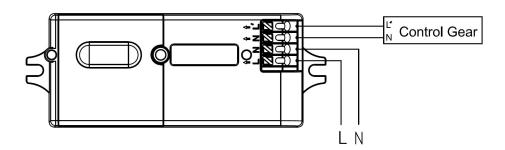


Shenzhen Merrytek Technology Co.,Ltd

Add: No.17th Building, Dianda Guyuan Industrial Park, Mashantou, Matian, Guangming District, Shenzhen, China, 518106 Tel: +86 (0)755-2305 7253 Fax: +86 (0)755-2786 3012 Website: www.merrytek.com

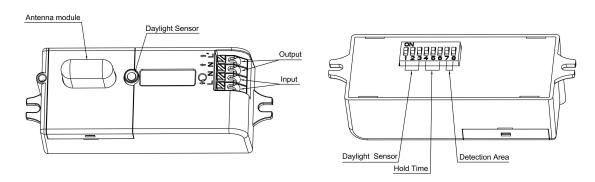


5. Wiring



*The sensor is designed for connect one load only. Connect more than one loads may damage the sensor.

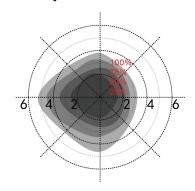
6. Structure



7. Radiation Pattern

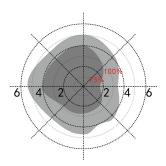
1) Ceiling mounting

Ceiling mounted height: 3m Sensitivity: 100%/75%/50%/25%



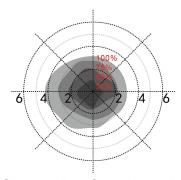
Normal moving (Speed: 1m/s)

Ceiling mounted height: 6m(*) Sensitivity:100%/75%

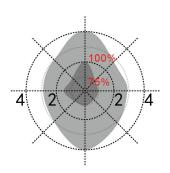


Normal moving (Speed: 1m/s)





Slow moving (Speed: 0.3m/s)

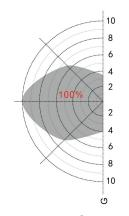


Slow moving (Speed: 0.3m/s)

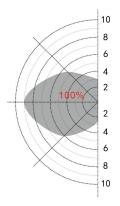
*Only 100%/75%detection sensitivity is workable when installed at 6m mounting height. 25%/50% sensitivity is not able to detect motion signal.

2) Wall mounting

Horizon mounted height: 2m Sensitivity: 100%



Normal moving (Speed: 1m/s)



Slow moving (Speed: 0.3m/s)

8. DIP Switch Setting

1) Daylight Sensor

	1	2	3	
I	ON	ON	ON	2Lux
II	-	ON	ON	10Lux
III	-	ON	-	30Lux
IV	-	-	ON	50Lux
V	-	-	-	Disable



2) Hold Time

	4	5	6	
I	ON	ON	ON	5S
II	ON	ON	-	30S
III	ON	-	ON	90S
IV	ON	-	-	5min
V	-	ON	ON	20min
VI	-	-	-	30min

3)Detection Area

	7	8	
I	ON	ON	100%
II	ON	-	75%
III	-	ON	50%
IV	-	-	25%

^{*}Disable" means the daylight sensor not work. it will turn on light once motion is detected regardless of ambient light.

9. Initialization

After power on, the sensor automatically turns on light at 100% brightness. After 10sec, it turns off the light. During the initialization, the sensor is not able to detect movement.

10. Factory Setting

Detection area: 100%, Hold Time: 5S, Daylight Sensor: Disable

11. Application Notice

- The sensor should be installed by a professional electrician. Please turn off the power before installing, wiring, changing the setting of the DIP switch.
- Sensitivity area is related to moving speed of objects, size of moving objects, mounting height, mounting angle, working environment, reflecting materials and etc.. Given detecting area is typical value



that was measured by 165cm/65kg testers in an indoor open environment.

- The detection area of the microwave sensor when installed on the wall will be greatly increased compared to when installed on the ceiling. If adopts wall ceiling, please reduce the sensitivity or contact our company to confirm the usage settings. The daylight thresholds are measured on a sunny day without shadow and in an ambient light diffuse reflection status. Different environment and climate cause different brightness values that daylight sensor measures.
- Sensor parameters may need to be reconfigured in different installation environments, please refer to the following instructions or contact the manufacturer.
- Sensor is for indoor use only. The waterproof effect for outdoor or half-outdoor use will be affected. Wind, rain, and moving objects may cause false triggering.
- The installation height of the sensor product cannot exceed 6 meters, and the optimal height is 3 meters. The distance between the two sensors should be greater than 3m.
- When the sensor is installed in a metal lamp, on a metal reflective surface, or in a small closed environment, the microwave will be reflected multiple times and cause false triggering. Please reduce the sensitivity of the sensor or contact the manufacturer for technical support.
- Please make sure that there are no moving signals such as fans, DC motors, sewer pipes, air outlets, etc. around the sensor, otherwise the sensor may cause false triggering.
- Microwaves cannot penetrate metal. Do not place product in a closed or a half-closed metal lamp. Neither metal nor glass is not allowed to cover above the product.

