

Specification

Product serie	s: Low-moun	ting PIR motion	sensor (dr	y contact version	ı)
---------------	-------------	-----------------	------------	-------------------	----

Product model: MSA222D IR

Product version: V1.0

Version	Release/ change Date	Publishing
V1.0	2024.02.02	Jacky

[Product description]

MSA222D IR is a very thin surface-mounting PIR motion sensor with daylight detection function. Combined with the unique software algorithm of Merrytek, it can accurately detect human movements in almost all indoor spaces to trigger smart scene application in smart homes, smart hotels, and smart offices.

[Product Feature]

- PIR motion detection
- Accurate NO/NC dry contact output
- Daylight sensor detection available
- Detection area,hold time and daylight threshold can be set by remote/DIP switch
- Max detection range: 5-8m in diameter
- Factory setting is NO dry contact, yet can switch to NC by remote
- Hallway and Toilet motion detection highly recommended
- Surface mounting available
- Compacted mini size for perfect ceiling mounting

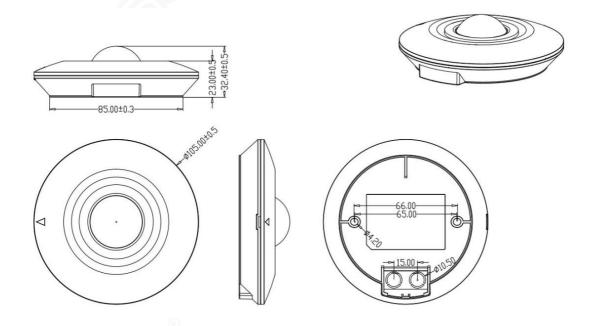
[Dimension]

- Product size:φ105x32.4mm
- Connection interface: 4-pin terminal

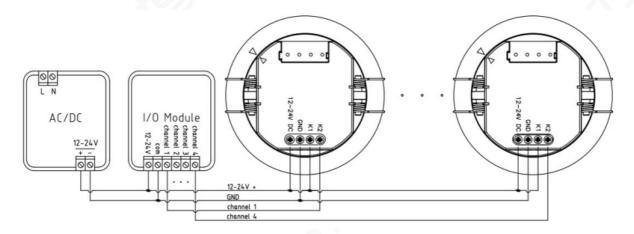
[Parameter]

Parametei				
	Input voltage	12-24V DC		
Input/Out	Rated voltage	12/24V DC		
	Working current	20mA max		
put	Power consumption	≤0.5W @12/24V DC		
	Output signal	NO/NC dry contact (Factory setting is NO dry contact)		
	Function	PIR motion detection+ daylight sensor		
	Detection Area	DIP or remote setting: 100%/75%/50%/25%		
	Hold Time	DIP: 5s/1min/3min/5min/10min/30min		
	noid time	MH10remote: 5s/30s/1min/3min/5min/10min/20min/30min		
Sensor		DIP: 50Lux/Disable		
	Daylight Sensor	MH10remote: 5Lux/15Lux/30Lux/50Lux/		
parameter		100Lux/150Lux/Disable		
	Radius detection range(based	2.5-4m @25℃ based on 3m mounting height		
	on 100% sensitivity)			
	Remote control	Available		
	Mounting height	2.5-6m typical value:3m		
Applicatio	Installation	Surface mounting		
n	Working temperature	-25 $^{\circ}$ C+50 $^{\circ}$ C(detection range might differ based on different		
environme	Working temperature	temperature)		
nt	Storage temperature	-40℃~+80℃		
Certificate	Certificate	Compliant to CE		
Standard	Environmental requirements	Compliant to RoHS		
Januaru	IP rating	IP20		
"N/A" means	s not available			

[Dimension and Function diagram]



[Wiring instruction]



Wiring layout suggestion:

- 1. Hand-in-hand wiring is highly recommended, yet star-topology or tree-topology is strongly deprecated
- 2. When there's more than 1pc sensor is a line, you shall consider all equipment current consumption shall not surpass your driver's loading capacity.

[Initialization]

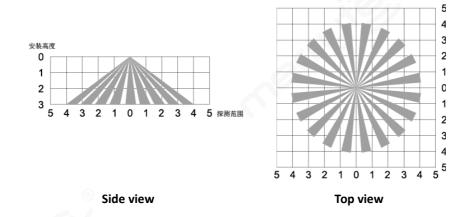
When powered on, sensor indicator will turn off after flashing for 10S and will not detect moving signal during this time. After 10S, you can use our MH10 remote or dip switch to adjust detection area hold time and daylight sensor etc parameter.

[Factory setting]

Detection Area:100%, Hold Time: 5s, Daylight Sensor: Disable

Detection radiation

MSA222D IR is highly recommended surface mounting and its detection radiation is as below shows:



[Detection Signal]

The product detects human moving signals and below is a description of the moving signals:

• Moving signal: detect the human significant moving (walking) in the detection area.

[DIP switch setting]

Detection Area

	1	2
100%	ON	ON
75%	-	ON
50%	ON	-
25%	-	

Hold Time


	3	4	5	6	
I	ON	ON	ON	ON	5S
II	ON	-	ON	ON	1min
III	ON	ON	-	ON	3min
IV	ON	ON	ON	-	5min
V	ON	ON	-	-	
VI	-	-	ON	ON	20min
VII	-	-	-	-	30min

Daylight Sensor

	7	8	9	
I	ON	ON	ON	5Lux
) II	-	ON	ON	50Lux
III	ON	-	ON	100Lux
IV	ON	ON	-	150Lux
V	-	-	-	Disable*

^{*}Once daylight sensor set as Disable,our motion sensor will detect human movement regardless of environment lux

[Remote manual]



Detection range: 25%/50%/75%/100%

Hold time: 5s/30s/1min/3min/5min/10min/20min/30min

Daylight threshold: 5lux/15lux/30lux/50lux/100lux/150lux/Disable

ON/OFF: disable sense function

Sensor motion: enable sense function

Reset: all parameter back as factory setting

DIM+: NO dry contact DIM-: NC dry contact

HS: turn on indicator LS: turn off indicator

[Disclaimer]

Due to the complexity of product technology and differences in application environment, it is difficult to guarantee a completely accurate or complete description, so this specification is only for user reference.

We will reserve the right to make changes to the product specifications without notifying the user, and do not make any commitments and guarantees in the legal sense. At the same time, our company encourages users to supplement or modify the contents of our specifications after using our products.